### OFFICE BUILDING FOR SALE OR FOR LEASE 2,800 +/- SF on 1.03 +/- Acres in Gwinnett County





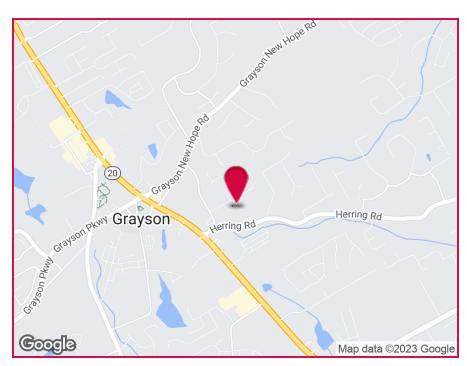
### 105 Grayson Industrial Parkway, Grayson, GA 30017

#### **OFFERING SUMMARY**

Available SF: Fully Leased Lot Size: 1.03 Acres Year Built: 2000

### **PROPERTY HIGHLIGHTS**

- 12 Parking Spaces
- 7 Private Offices
- 2 Restrooms
- Bullpen Area for 6 Cubicles
- Built in 2000



For More Information Contact:

#### JASON MCCART, SIOR

Senior Vice President 770.601.5451 jmccart@kingindustrial.com







For More Information Contact:

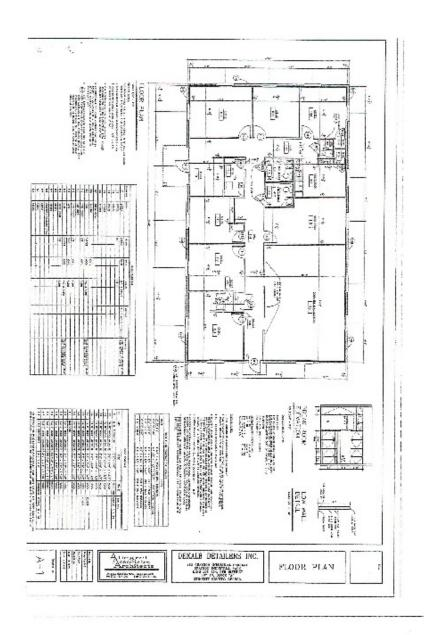
JASON MCCART, SIOR

Senior Vice President

770.601.5451
jmccart@kingindustrial.com







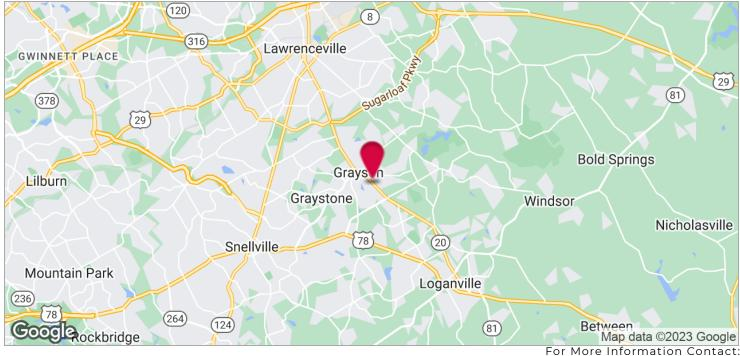
For More Information Contact:

JASON MCCART, SIOR
Senior Vice President
770.601.5451
jmccart@kingindustrial.com







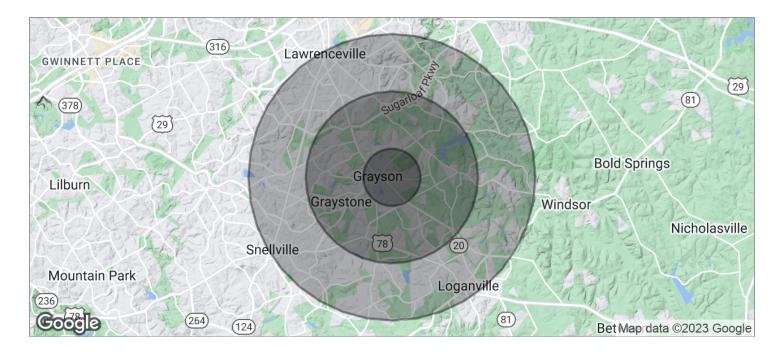


#### JASON MCCART, SIOR

Senior Vice President 770.601.5451 jmccart@kingindustrial.com







| POPULATION          | 1 MILE    | 3 MILES   | 5 MILES   |  |
|---------------------|-----------|-----------|-----------|--|
| TOTAL POPULATION    | 4,579     | 39,992    | 118,294   |  |
| MEDIAN AGE          | 34.5      | 34.6      | 34.6      |  |
| MEDIAN AGE (MALE)   | 32.0      | 32.9      | 33.2      |  |
| MEDIAN AGE (FEMALE) | 36.1      | 35.8      | 35.8      |  |
| HOUSEHOLDS & INCOME | 1 MILE    | 3 MILES   | 5 MILES   |  |
| TOTAL HOUSEHOLDS    | 1,466     | 13,087    | 38,741    |  |
| # OF PERSONS PER HH | 3.1       | 3.1       | 3.1       |  |
| AVERAGE HH INCOME   | \$84,527  | \$80,382  | \$77,760  |  |
| AVERAGE HOUSE VALUE | \$254,527 | \$251,053 | \$228,020 |  |
| RACE                | 1 MILE    | 3 MILES   | 5 MILES   |  |
| % WHITE             | 69.3%     | 62.6%     | 58.8%     |  |
| % BLACK             | 24.5%     | 28.4%     | 28.9%     |  |
| % ASIAN             | 2.4%      | 3.7%      | 4.8%      |  |
| % HAWAIIAN          | 0.0%      | 0.0%      | 0.0%      |  |
| % INDIAN            | 0.1%      | 0.2%      | 0.3%      |  |
| % OTHER             | 1.4%      | 3.4%      | 5.3%      |  |
| ETHNICITY           | 1 MILE    | 3 MILES   | 5 MILES   |  |
| % HISPANIC          | 7.6%      | 9.7%      | 12.4%     |  |

<sup>\*</sup> Demographic data derived from 2020 ACS - US Census

For More Information Contact:

#### JASON MCCART, SIOR

Senior Vice President 770.601.5451 jmccart@kingindustrial.com

